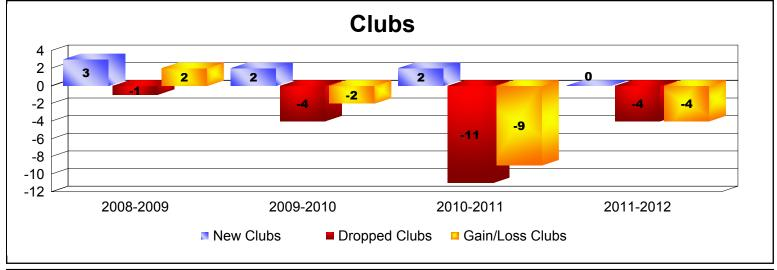
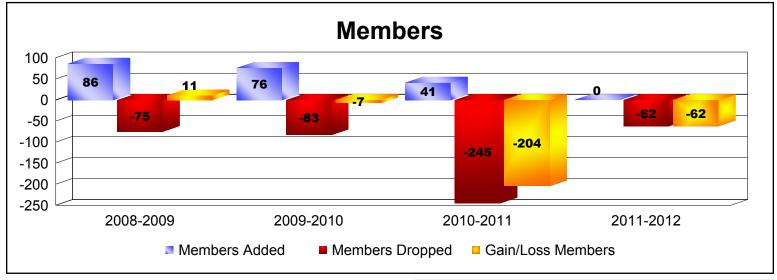

Disbanded Districts

As of June 2012 Cumulative

Year	New Clubs	Dropped Clubs	Gain/ Loss Clubs	New Members	Charter Members	Reinstate Members	Transfer Members	Total Member Added	Total Members Dropped	Gain/ Loss Members
2008-2009	3	-1	2	11	74	0	1	86	-75	11
2009-2010	2	-4	-2	21	40	15	0	76	-83	-7
2010-2011	2	-11	-9	0	41	0	0	41	-245	-204
2011-2012	0	-4	-4	0	0	0	0	0	-62	-62
Average	2	-5	-3	8	39	4	0	51	-116	-66







MBR0065 Page 1 of 1 9/12/2013 11:19:53AM